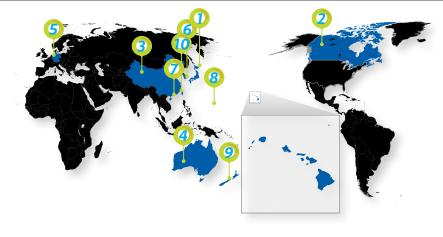
BUYER STATISTICS JANUARY-MARCH 2018

Top Foreign Buyers of Hawaii Property

NO. OF SALES | \$ AMOUNT





↓4 | ↓\$2.6M





8. Guam ↑3 | ↑\$8.4M ↑3 | ↑\$3.0M

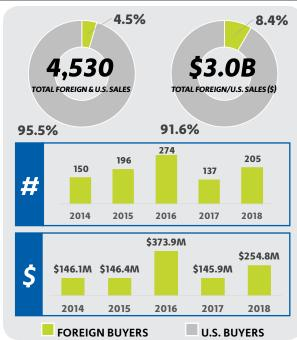


↑5 | ↑\$2.6M 9. New Zealand

10. Taiwan







Note: YTD values vs. previous years YTD values

Top U.S. Buyers of Hawaii Property

TOP STATES BY NO. OF SALES TOP STATES BY \$ AMOUNT

1. Hawaii (HI): 3,348

2. California (CA): 416

3. Washington (WA):83

4. Texas (TX): 60

5. Colorado (CO): 46

6. Oregon (OR): 45

7. Florida (FL): 39

8. Alaska (AK): 25

9. New York (NY): 21

10. Nevada (NV): 20

1. Hawaii (HI): \$2.0B

\$1.8M

2. California (CA): \$372.2M

3. Washington (WA): \$65.8M

4. Texas (TX): \$40.9M

5. Colorado (CO): \$35.6M

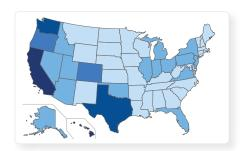
6. Oregon (OR): \$24.3M


7. New York (NY): \$19.9M

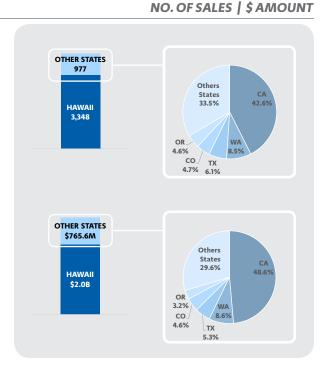
8. Nevada (NV): \$17.6M

9. Florida (FL): \$17.1M

10. Utah (UT): \$16.2M







Statistics provided by Title Guaranty. Information deemed reliable but not guaranteed. All rights to these materials are reserved; no reproduction without prior written consent.



Title and Escrow is our business. Hawaii is our home.

BUYER STATISTICS KAUAI JANUARY-MARCH 2018

Top Foreign & U.S. Buyers

NO. OF SALES | \$ AMOUNT

TOP FOREIGN BUYERS





TOP STATES BY NO. OF SALES

1. Hawaii (HI): 145

California (CA): 43
 Texas (TX): 11

4. Colorado (CO): 6

5. Oregon (OR): 66. Alaska (AK): 5

7. Washington (WA):5

8. Utah (**UT)** : 4

Idaho (ID): 4
 Florida (FL): 3

4. Oregon (OR): \$4.7M 5. Colorado (CO): \$4.1M

3. Texas (TX): \$13.1M

6. Washington (WA): \$3.7M

2. California (CA): \$38.2M

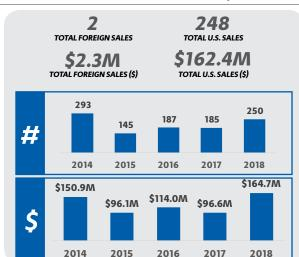
TOP STATES BY \$ AMOUNT

1. Hawaii (HI): \$79.7M

7. Illinois (IL): \$3.1M 8. Idaho (ID): \$2.5M


9. Alaska (AK): \$2.5M

10. Utah (UT): \$2.3M



Note: YTD values vs. previous years YTD values

TOP BUYERS BY TOTAL NO. OF SALES (2014 - 2018)



Note: # values vs. same period of previous years

Top Buyers by Region

NO. OF SALES | \$ AMOUNT



KOLOA

↑69 | ↑\$40.7M HI (↑42 | ↑\$21.1M) CA (9 | ↓\$5.8M) CO (↑3 | ↑\$1.8M) TX (↑3 | ↑\$1.7M) IL (2 | \$3.1M)

HANALEI

↑62 | ↑\$59.5M HI (↑26 | ↑\$20.4M) CA (↑20 | ↑\$24.8M) TX (↑5 | ↑\$6.8M) CO (3 | \$2.2M) WA (↑2 | ↓\$1.6M)

1 | \$1.3M CANADA (1 | \$1.3M)

WAIME

↑11 | ↑\$4.9M HI (↑10 | ↑\$4.6M) CA (1 | \$275.0K)

KAWAIHAU

↑56 | ↑\$32.7M HI (↑31 | ↑\$16.8M) CA (↑10 | ↑\$5.8M) ID (↑2 | ↑\$1.5M) WA (↑2 | ↑\$1.3M) OK (2 | \$1.2M)

1 | ↑ \$1.1M JAPAN (1 | \$1.1M)

LIHUE

↑50 | ↑\$24.6M HI (↑36 | ↑\$16.8M) CA (↓3 | ↑\$1.5M) TX (↑2 | ↑\$2.8M) AK (2 | \$1.2M) FL (1 | ↑\$645.5K)



\$40M - \$100M >\$100M

Statistics provided by Title Guaranty. Information deemed reliable but not guaranteed. All rights to these materials are reserved; no reproduction without prior written consent.



Title and Escrow is our business. Hawaii is our home.